


CS4803DGC Design Game Consoles

Spring 2010 Prof. Hyesoon Kim



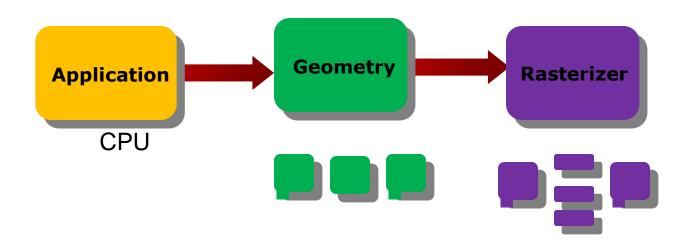








Rendering Pipeline



- Each stage cane be also pipelined
- The slowest of the pipeline stage determines the rendering speed.
- Frames per second (fps)









Application Stage

- Executes on the CPU
- Collision detection may provide the feedback
- Global acceleration algorithms, etc
- Generate rendering primitives, points, lines, triangles ..
- Input from other sources (keyboard, mouse..)









Geometry stage

- The majority of the per-polygon and per-vertex operations (Floating point operations)
- Intel's MMX/SSE
- Old time: Software implementation.
- Move objects (matrix multiplication)
- Move the camera (matrix multiplication)



- Clipping (avoid triangles outside screen)
- Map to window



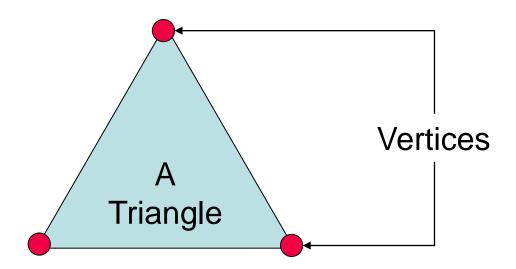






What's a Vertex?

- The defining "corners" of a primitive
- Often means a triangle





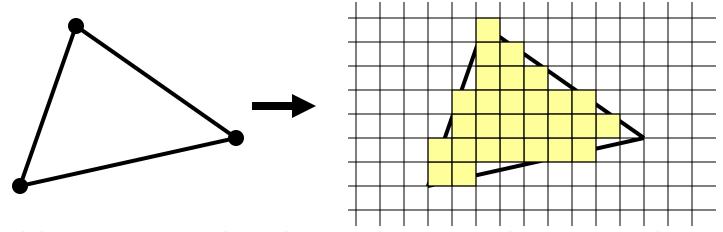






The RASTERIZER stage

From GEOMETRY to visible pixels on screen



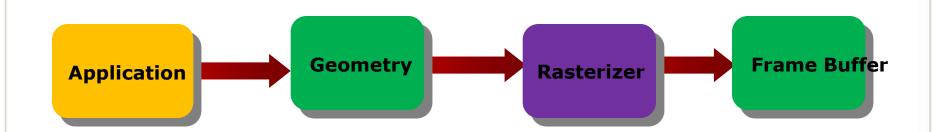
- Add textures and various other per-pixel operations
- And visibility is resolved here: sorts the primitives in the zdirection
- Per pixel operation
- Mostly integer operations











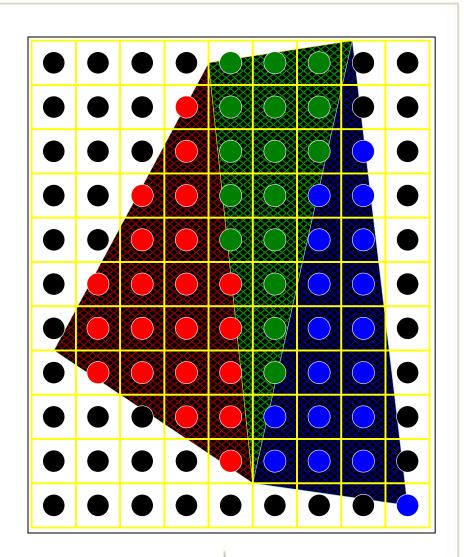






Color Framebuffer

- 2D array of R,G,B color pixel values
- 8 bits (256 levels) per color component
- Three 8-bit components can represent 16 million different colors, including 256 shades of gray
- 4th component: alpha; used for blending





Interfaces between CPU and GPU

- AGP: Advanced Graphics Port an interface between the computer core logic and the graphics processor
 - AGP 1x: 266 MB/sec twice as fast as PCI
 - AGP 2x: 533 MB/sec
 - AGP 4x: 1 GB/sec → AGP 8x: 2 GB/sec
 - 256 MB/sec readback from graphics to system
- PCI-E: PCI Express a faster interface between the computer core logic and the graphics processor
 - PCI-E 1.0: 4 GB/sec each way → 8 GB/sec total
 - PCI-E 2.0: 8 GB/sec each way → 16 GB/sec total



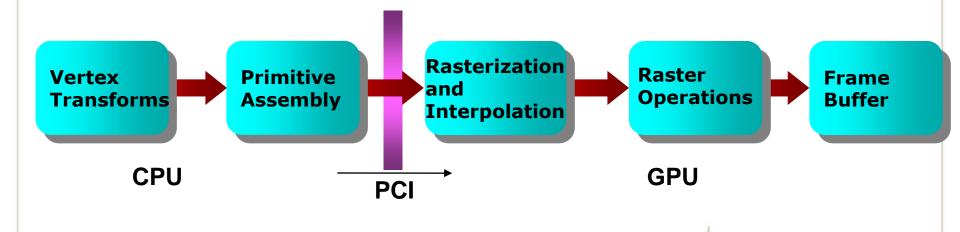
AGP

Generation I: 3dfx Voodoo (1996)



http://accelenation.com/?ac.id.123.2

- One of the first true 3D game cards
- Worked by supplementing standard 2D video card.
- Did not do vertex transformations: these were done in the CPU
- Did do texture mapping, z-buffering.



College of

Georgia

Generation II: GeForce/Radeon 7500 (1998)

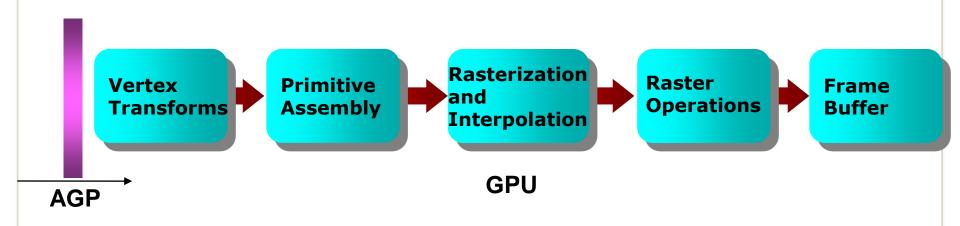






http://accelenation.com/?ac.id.123.5

- Main innovation: shifting the transformation and lighting calculations to the GPU
- Allowed multi-texturing: giving bump maps, light maps, and others..
- Faster AGP bus instead of PCI



Generation III: GeForce3/Radeon 8500(2001)

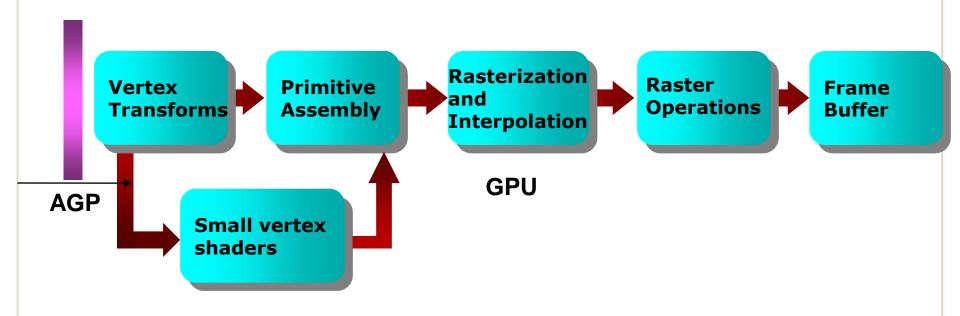






http://accelenation.com/?ac.id.123.7

- For the first time, allowed limited amount of programmability in the vertex pipeline
- Also allowed volume texturing and multi-sampling (for antialiasing)



Generation IV: Radeon 9700/GeForce FX

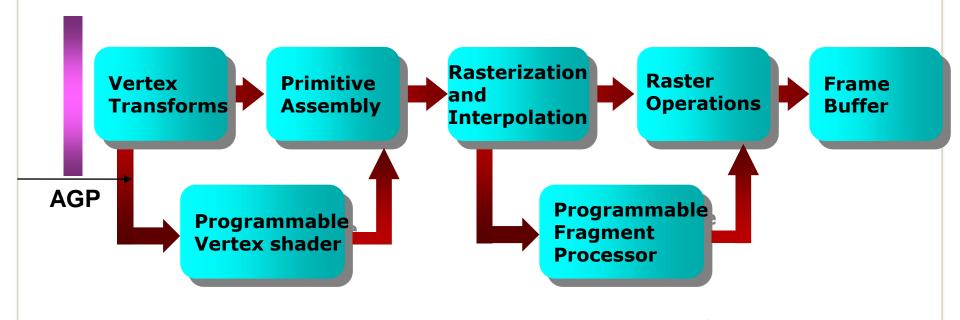


(2002)

GOI GIGG T A

- This generation is the first generation of fully-programmable graphics cards
- Different versions have different resource limits on fragment/vertex programs

http://accelenation.com/?ac.id.123.8







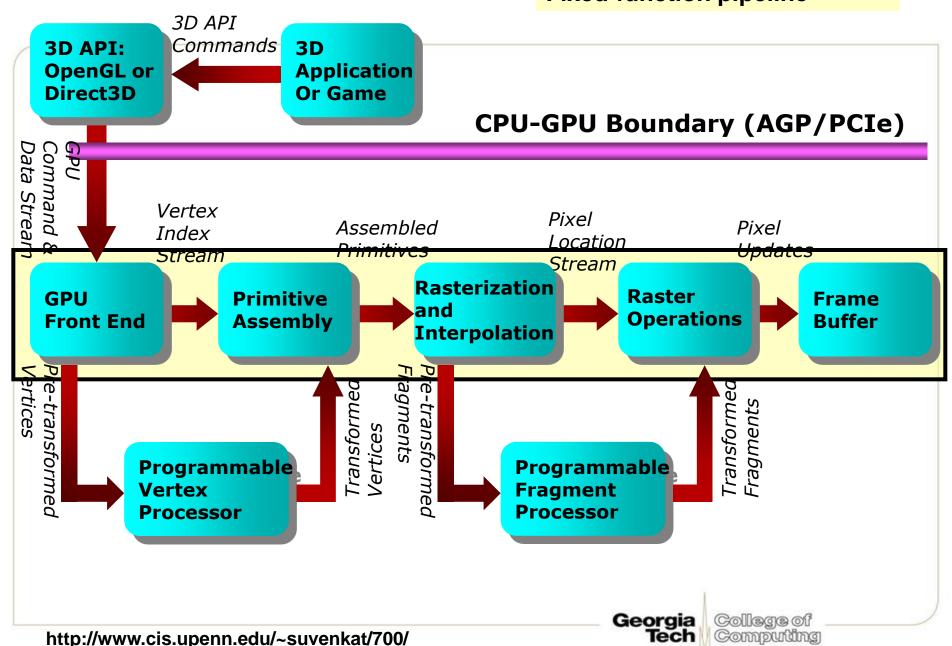
Generation IV.V: GeForce6/X800 (2004)

Not exactly a quantum leap, but...

- Simultaneous rendering to multiple buffers
- True conditionals and loops
- Higher precision throughput in the pipeline (64 bits end-to-end, compared to 32 bits earlier.)
- PCle bus
- More memory/program length/texture accesses





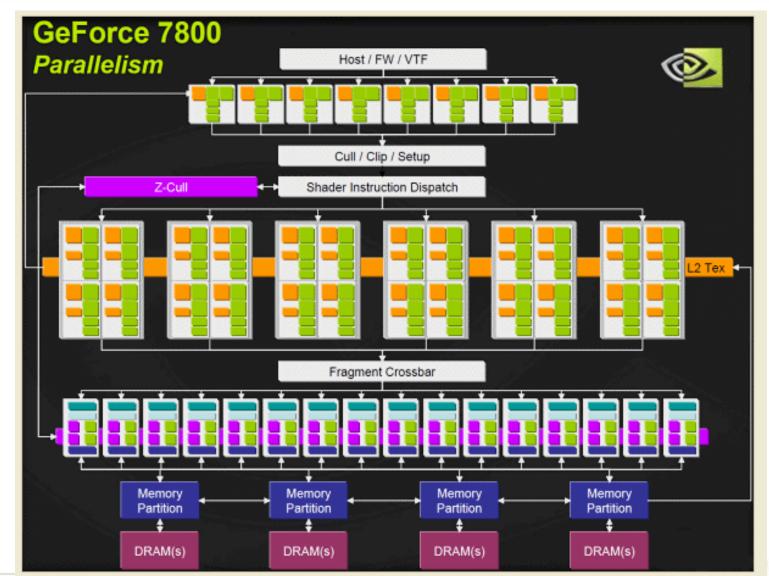








NVIDIA GeForce 7800 Pipeline



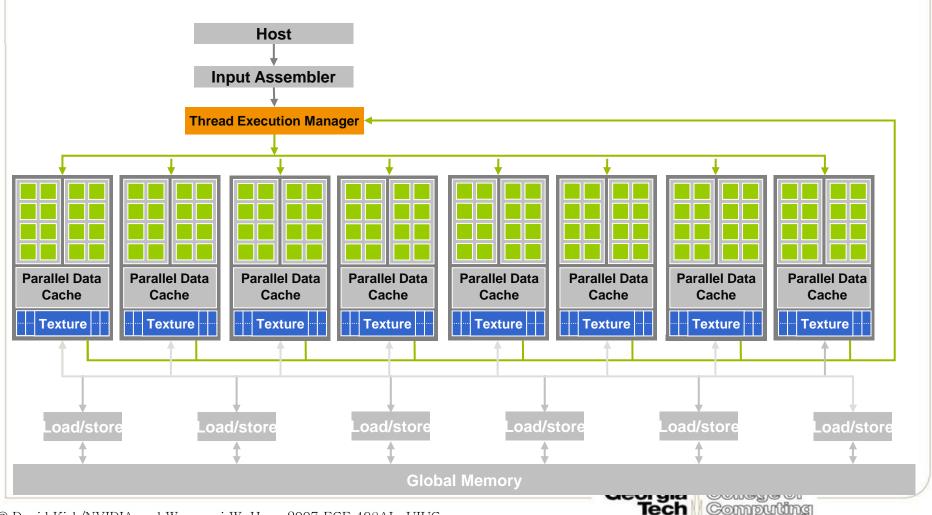






GeForce 8800

16 highly threaded SM's, >128 FPU's, 367 GFLOPS, 768 MB DRAM, 86.4 GB/S Mem BW, 4GB/S BW to CPU









- Xbox 360 : Unified shader (ATI/AMD)
- Playstation 3: a modified version of GeForce 7800 (NVIDIA)
- Cuda: unified shader (NVIDIA)



The GEOMETRY stage in more detail







- The model transform
- Originally, an object is in "model space"
- Move, orient, and transform geometrical objects into "world space"
- Example, a sphere is defined with origin at (0,0,0) with radius 1
 - Translate, rotate, scale to make it appear elsewhere
- Done per vertex with a 4x4 matrix multiplication!
- The user can apply different matrices over time to animate objects



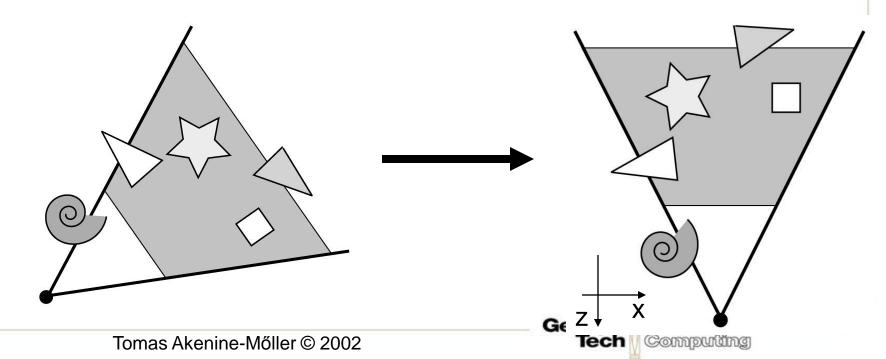






The view transform

- You can move the camera in the same manner
- But apply inverse transform to objects, so that camera looks down negative z-axis



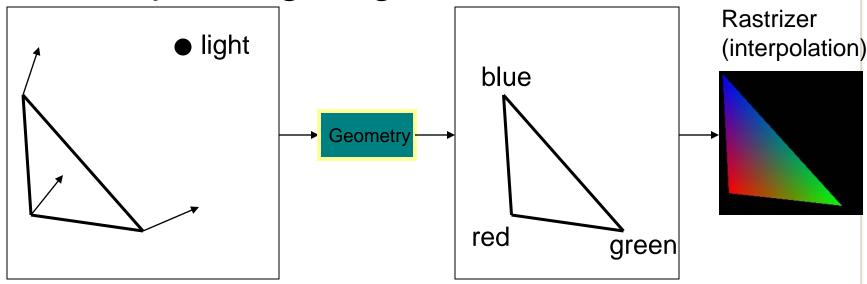






GEOMETRY Lighting

Compute "lighting" at vertices



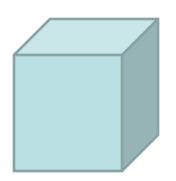
- Try to mimic how light in nature behaves
 - Empirical models and some real theory

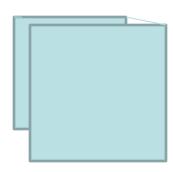


GEOMETRY Projection



- Two major ways to do it
 - Orthogonal (useful in few applications)
 - Perspective (most often used)
 - Mimics how humans perceive the world, i.e., objects' apparent size decreases with distance

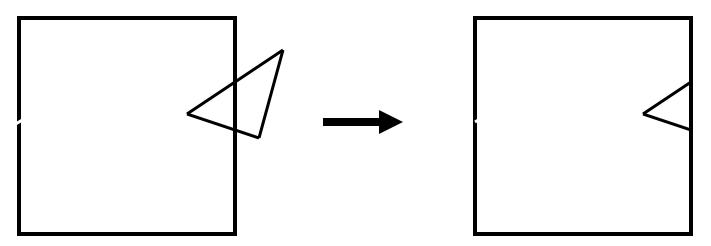




GEOMETRY Clipping and Screen Mapping



- Square (cube) after projection
- Clip primitives to square



- Screen mapping, scales and translates square so that it ends up in a rendering window
- These "screen space coordinates" together with Z (depth) are sent to the rasterizer stage

GEOMETRY

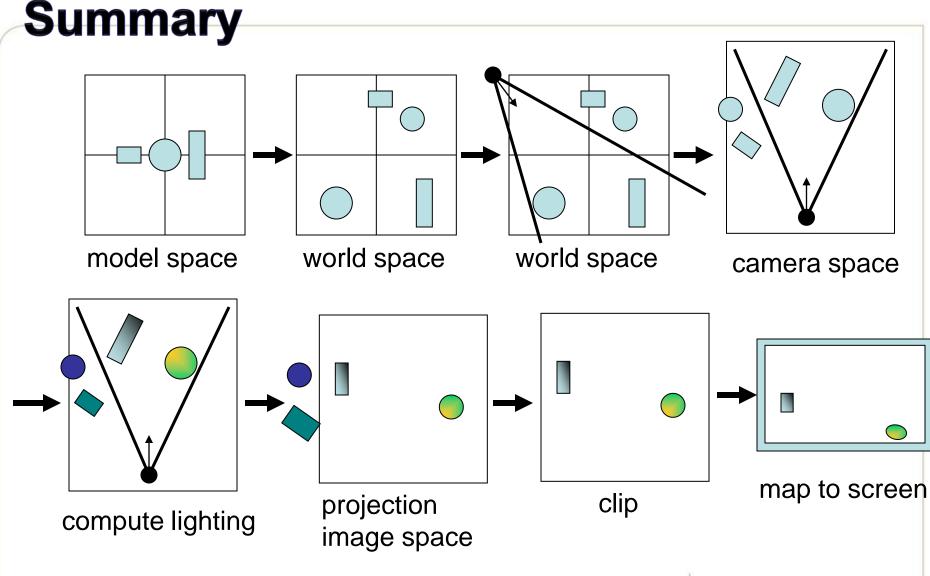


Georgia

College of Computing











The RASTERIZER in more detail

- Scan-conversion
 - Find out which pixels are inside the primitive
- Texturing
 - Put images on triangles
- Interpolation over triangle
- Z-buffering
 - Make sure that what is visible from the camera really is displayed
- Double buffering
- And more...



The RASTERIZER Scan conversion (Traingle traversal)

- Triangle vertices from GEOMETRY is input
- Find pixels inside the triangle
 - Or on a line, or on a point
- Do per-pixel operations on these pixels:
 - Interpolation
 - Texturing
 - Z-buffering
 - And more...



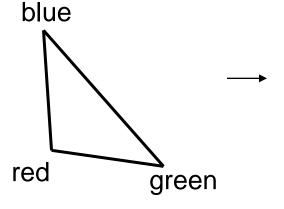
The RASTERIZER Interpolation

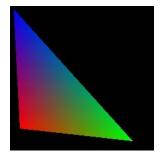






- Interpolate colors over the triangle
 - Called Gouraud interpolation





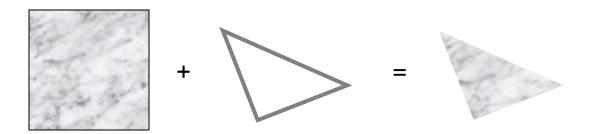
The RASTERIZER Texturing







- One application of texturing is to "glue" images onto geometrical object
- Associate points in an image to points in a geometric object

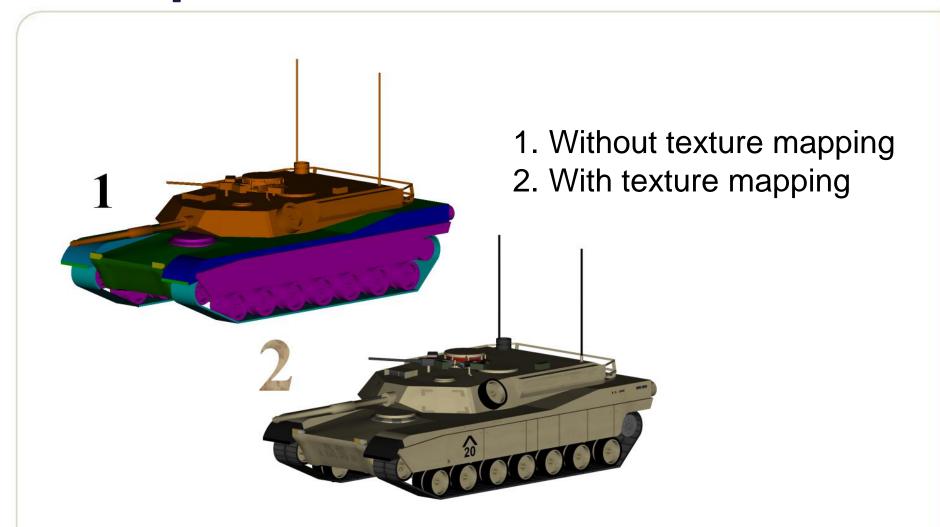








Examples











Another Example: Bump mapping









The RASTERIZER

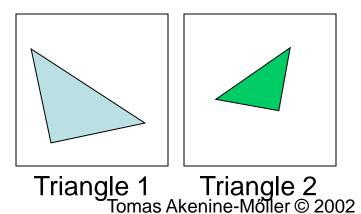






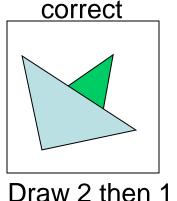
buffering

- The fixed graphics hardware "just" draws triangles
- However, a triangle that is covered by a more closely located triangle should not be visible
- Assume two equally large tris at different depths



incorrect

Draw 1 then 2





The RASTERIZER Z-buffering







- Would be nice to avoid sorting...
- The Z-buffer (aka depth buffer) solves this
- Idea:
 - Store z (depth) at each pixel
 - When scan-converting a triangle, compute z at each pixel on triangle
 - Compare triangle's z to Z-buffer z-value
 - If triangle's z is smaller, then replace Z-buffer and color buffer
 - Else do nothing
- Can render in any order



The RASTERIZER Double buffering







- The monitor displays one image at a time
- So if we render the next image to screen, then rendered primitives pop up
- And even worse, we often clear the screen before generating a new image
- A better solution is "double buffering"



The RASTERIZER Double buffering







- Use two buffers: one front and one back
- The front buffer is displayed
- The back buffer is rendered to
- When new image has been created in back buffer, swap front and back

