Commerical InfoVis Systems



CS 7450 - Information Visualization September 16, 2015 John Stasko

Last Time



- We examined many different infovis toolkits and systems
 - D3, Processing, ManyEyes...
- Today, we continue with that but examine commercial systems in more depth

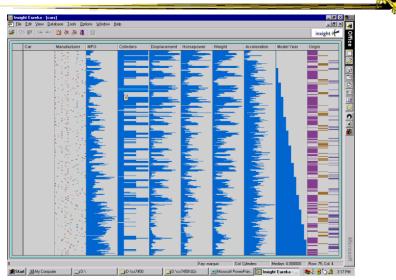


First, a couple oldies but goodies

Fall 2015 CS 7450 3

Table Lens/Eureka

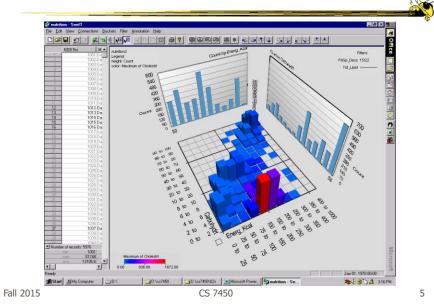
No longer exists



Fall 2015 CS 7450

Seelt

No longer exists

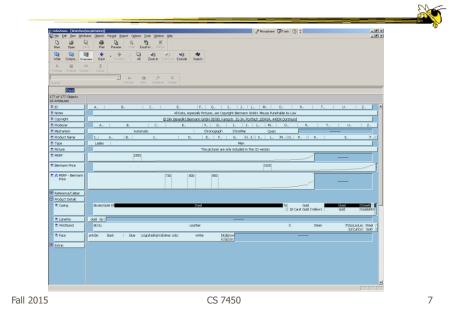




Current tools

InfoZoom

www.infozoom.com





Next three are all relevant because

HW 4



- Critique the commercial systems
- Choose two (can do all 3 if you want) of
 - Qlik Sense, Spotfire, Tableau
- Steps
 - Examine data sets, develop questions
 - Learn systems
 - Explore data in systems
 - Document your findings in a report

Fall 2015 CS 7450

HW 4 Tips

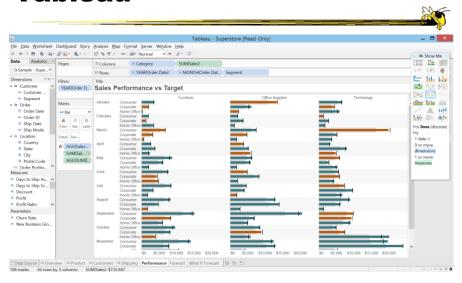


- Make sure to include questions/tasks in report
- Report shouldn't be answering each question one at-a-time
- Document insights found
- Critique and compare visualizations
 - What do they help with?

Here come the demos...

www.tableau.com

Tableau



Fall 2015 CS 7450 11

Spotfire

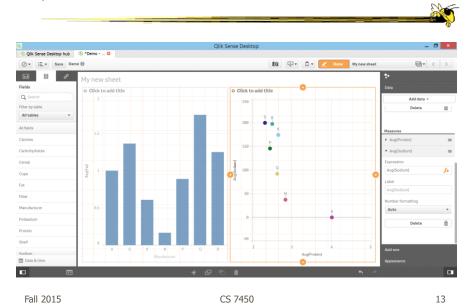
spotfire.tibco.com





Qlik Sense

www.qlik.com



Getting the Systems



- Download instructions in t-square under HW resources
- Data sets for HW are there too

Viz of the Day



Browse some

Fall 2015 CS 7450 15

Upcoming



- Interaction
 - ReadingYi et al '07
- Overview and Detail
 - ReadingCockburn et al '08