Commerical InfoVis Systems



CS 4460 – Intro. to Information Visualization November 6, 2014 John Stasko

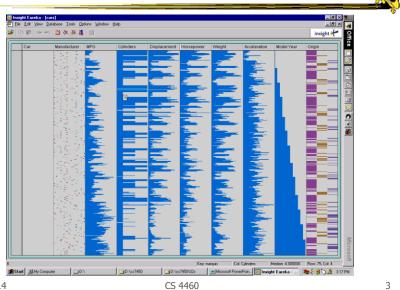
Earlier



- We examined many different infovis toolkits and systems
 - ManyEyes, ProtoVis, D3, ...
- Today, we continue with that but examine commercial systems in more depth

No longer exists

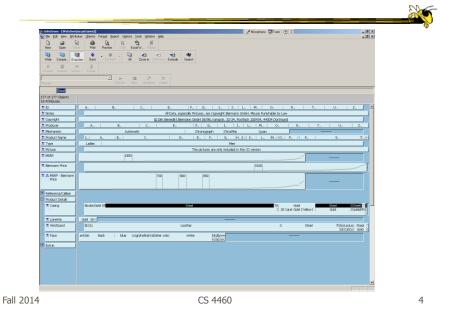
Table Lens/Eureka



Fall 2014

InfoZoom

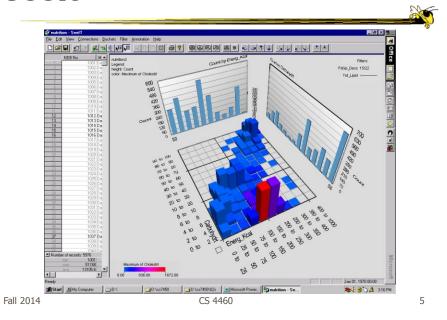
www.infozoom.com



2

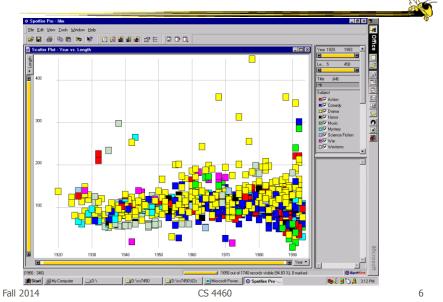
Seelt

No longer exists



Spotfire

www.spotfire.com



3

HW 7



- Use and critique Tableau
- Steps
 - Examine data sets, develop questions
 - Learn system
 - Explore data in system, answer questions
 - Document your findings and insights in a report
- Due Thursday Nov. 20

Fall 2014 CS 4460

Getting Tableau



- Download instructions in t-square under HW resources
- Data sets for HW are there too

HW 7 Tips

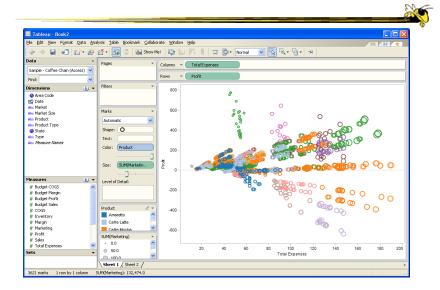


- Make sure to include questions/tasks in report
- Report should be more than reviewing each question's answer one at-a-time
- · Document insights found
- Critique visualizations provided
 - What do they help with?

Fall 2014 CS 4460

Tableau

www.tableausoftware.com



Upcoming



- Value of Visualization
 - Watch video lecture of my EuroVis `14
 Capstone (link on syllabus page)
- No formal class next week
 - I'm away all week at IEEE VIS